# Bose-Fermi-Hubbard model on a lattice with two nonequivalent sublattices

T.S. Mysakovych

Institute for Condensed Matter Physics of the National Academy of Sciences of Ukraine, 1 Svientsitskii Str., 79011 Lviv, Ukraine

Received July 20, 2011, in final form September 14, 2011

Phase transitions in systems described by Bose-Fermi-Hubbard model on a lattice with two nonequivalent sublattices are investigated in this work. The case of hard-core bosons is considered and pseudospin formalism is used. Phase diagrams are built in the plain of chemical potential of the bosons-bosonic hopping parameter. It is shown that in the case of anisotropic hopping, the region of the supersolid phase existence is possible for a smaller parameter space.

Key words: Bose-Fermi-Hubbard model, optical lattice, phase transitions

PACS: 37.10.Jk, 67.85.Pq, 71.10.Fd

### 1. Introduction

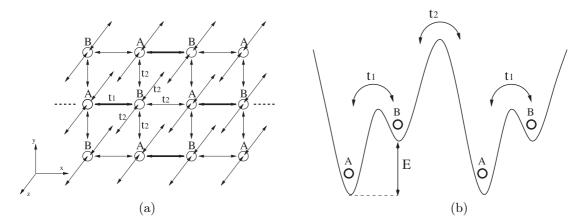
Theoretically, the systems of ultracold atoms are well described by the Hubbard model. For the case of bosonic atoms, the investigations of the Bose-Hubbard model predicted a superfluid to Mott insulator transition in ultracold atomic gases [1, 2]. The experimental verification of this phase transition was done by Greiner et al. [3] and the study of this model has rapidly developed since then. Besides the bosonic atoms, the mixture of bose-fermi atoms in optical lattices was realized and the Bose-Fermi-Hubbard model (BFHM) is under intensive investigations [4–10]. As concerns the BFHM, phase diagrams are more complicated because the effective interaction between bosons is generated due to the presence of fermions and this leads, for example, to the possible appearance of a supersolid (SS) phase (which is characterized by a simultaneous presence of a density wave and phase order in the condensate).

The lattice depth, dimensionality, geometry, and filling factor can all be controlled. Apart from the uniform lattice potentials, other lattice topologies can be realized. For example, the superposition of two standing-wave lattices of different wavelengths leads to a superlattice with a spatial modulation of the lattice well depths. In [11] an optical lattice of double wells was realized by combining laser beams with the in-plane and out-of-plane polarizations of light. The properties of the system of bosonic atoms in superlattice potential were studied in [12–17], where the presence of the modulated potential leads to the spatial modulation of the bosonic concentration. In [18] the zero temperature phase diagram of binary boson-fermion mixtures in one-dimensional superlattices was investigated using an exact numerical diagonalization technique. It should be noted that almost all the mentioned studies were restricted to the case of zero temperature. In our previous work [10] we analyzed phase transitions in the BFHM at finite temperature.

The Bose-Fermi-Hubbard-type model can also be applied in the description of intercalation of ions in crystals (for example, lithium intercalation in  $\text{TiO}_2$  crystals). Ion-electron interaction can play a significant role in these systems. At intercalation, the chemical potential in such systems is displaced into the conduction band. Phase separation into Li-poor and Li-rich phases occurs in such crystals and this two-phase behaviour leads to a constant value of the electrochemical potential [19, 20] (this is taken in consideration when constructing batteries).

#### 2. Model and results

In this work we consider the thermodynamical properties of the BFHM on a lattice with two nonequivalent sublattices. We consider the hard-core limit (infinite on-site boson-boson interaction). The geometry of the considered lattice is shown in figure 1, where we take into account two parameters of the fermionic hopping ( $t_1$  and  $t_2$ ) and bosonic hopping ( $\Omega_1$  and  $\Omega_2$ ). This type of lattices can be experimentally realized. For example, the lattice with similar topology was experimentally realized in [11].



**Figure 1.** (a) Schematic picture of a double-well lattice in 3D case, thin lines with arrows correspond to hopping with parameter  $t_2$  and thick lines correspond to hopping with parameter  $t_1$ . (b) Double-well potential corresponding to the cross section for the dashed line in (a), x direction.

Using the pseudospin formalism, the Hamiltonian of the model is written in the following form

$$H = -\sum_{ij} \Omega_{i_{A}j_{B}} [S^{+}_{i_{A}}S^{-}_{j_{B}} + S^{+}_{j_{B}}S^{-}_{i_{A}}] - \sum_{ij} t_{i_{A}j_{B}} [c^{+}_{i_{A}}c_{j_{B}} + c^{+}_{j_{B}}c_{i_{A}}] + \sum_{i,\sigma} (gS^{z}_{i_{\sigma}}n_{i_{\sigma}} - \mu_{\sigma}n_{i_{\sigma}} - h_{\sigma}S^{z}_{i_{\sigma}}).$$
(2.1)

The pseudospin variable  $S_i^z = 1/2$  when a boson is present in a site *i* (boson concentration  $n_b = S^z + 1/2$ ),  $c_i^+$  and  $c_i$  are fermionic creation and annihilation operators, respectively. The first and the second terms in equation (2.1)) are responsible for nearest neighbour boson and fermion hopping, respectively; *g*-term accounts for the boson-fermion interaction energy. We consider the grand canonical system and introduce the bosonic and fermionic chemical potentials *h* and  $\mu$ , respectively,  $\sigma = A, B$  is a sublattice index. Notice that  $h_A = h$ ,  $\mu_A = \mu$ ,  $h_B = h - E$ ,  $\mu_B = \mu - E$  (see figure 1).

We use the mean field approximation (MFA):

$$gn_i S_i^z \to g\langle n_i \rangle S_i^z + gn_i \langle S_i^z \rangle - g\langle n_i \rangle \langle S_i^z \rangle, \Omega S_i^+ S_i^- \to \Omega \langle S_i^+ \rangle S_i^- + \Omega S_i^+ \langle S_i^- \rangle - \Omega \langle S_i^+ \rangle \langle S_i^- \rangle,$$
(2.2)

which is appropriate in the case of weak boson-fermion interaction when the fermionic band is not split due to this interaction. Application of the mean field approximation to strongly correlated systems in the limit of a weak on-site correlation makes it possible to satisfactorily describe their properties. For example, application of the similar approximation to the fermionic Hubbard model in the limit of the weak on-site electron correlation makes it possible to describe its magnetic properties. In our previous papers (see, for example, [21]), we considered the case  $\Omega = 0$  (in this case the model is similar to the Falicov-Kimball model) and decoupled the on-site interaction term in a similar way. We showed that in the case of weak coupling, our results qualitatively agree with those obtained within the framework of the dynamical mean field theory for the Falicov-Kimball model. In addition, in the case of the Bose-Hubbard model, the kinetic energy term is often considered within the mean field approach.

The Hamiltonian, therefore, is written as follows:

$$H = -2\Omega \sum_{i} (S_{i_{A}}^{x} \langle S_{B}^{x} \rangle + S_{i_{B}}^{x} \langle S_{A}^{x} \rangle) + N\Omega \langle S_{A}^{x} \rangle \langle S_{B}^{x} \rangle - \sum_{ij} t_{i_{A}j_{B}} [c_{i_{A}}^{+} c_{j_{B}} + c_{j_{B}}^{+} c_{i_{A}}]$$
  
+ 
$$\sum_{i,\sigma} [(g \langle S_{\sigma}^{z} \rangle - \mu_{\sigma}) n_{i_{\sigma}} - (h_{\sigma} - g \langle n_{\sigma} \rangle) S_{i\sigma}^{z}] - g \frac{N}{2} \langle n_{A} \rangle \langle S_{A}^{z} \rangle - g \frac{N}{2} \langle n_{B} \rangle \langle S_{B}^{z} \rangle.$$

Here, N is the number of lattice sites and  $\Omega \equiv \sum_{j} \Omega_{i_A j_B}$  (we can see that in the applied approximation the difference between  $\Omega_1$  and  $\Omega_2$  does not play any role).

At first we diagonalize the pseudospin part of the Hamiltonian using the unitary transformation in the pseudospin subspace:

$$S_{\alpha}^{z} = \sigma_{\alpha}^{z} \cos \theta_{\alpha} + \sigma_{\alpha}^{x} \sin \theta_{\alpha},$$

$$S_{\alpha}^{x} = \sigma_{\alpha}^{z} \cos \theta_{\alpha} - \sigma_{\alpha}^{z} \sin \theta_{\alpha},$$

$$\sin \theta_{\alpha} = -\frac{2\Omega\langle S_{\beta}^{x} \rangle}{\lambda_{\alpha}}, \quad \cos \theta_{\alpha} = \frac{h_{\alpha} - gn_{\alpha}}{\lambda_{\alpha}},$$

$$\lambda_{\alpha} = \sqrt{(gn_{\alpha} - h_{\alpha})^{2} + (2\Omega\langle S_{\beta}^{x} \rangle)^{2}},$$

$$H = \sum_{\mathbf{k}\alpha} (g\langle S_{\alpha}^{z} \rangle - \mu_{\alpha})c_{\mathbf{k}\alpha}^{+}c_{\mathbf{k}\alpha} - \sum_{\mathbf{k}} [t_{\mathbf{k}}c_{\mathbf{k}A}^{+}c_{\mathbf{k}B} + t_{\mathbf{k}}^{*}c_{\mathbf{k}B}^{+}c_{\mathbf{k}A}] - \sum_{i\alpha} \lambda_{\alpha}\sigma_{i\alpha}^{z}$$

$$- \sum_{\alpha} \frac{N}{2}g\langle S_{\alpha}^{z} \rangle\langle n_{\alpha} \rangle + N\Omega\langle S_{A}^{x} \rangle\langle S_{B}^{x} \rangle, \quad \alpha, \beta = A, B, \quad \alpha \neq \beta,$$
(2.3)

here we passed to  $\mathbf{k}$ - representation,  $t_{\mathbf{k}} = |t_{\mathbf{k}}| e^{i\gamma}$ . In one-dimensional case  $|t_{\mathbf{k}}|^2 = t_1^2 + t_2^2 + 2t_1t_2 \cos 2\mathbf{k}, \cos \gamma = \frac{(t_1+t_2)\cos \mathbf{k}}{|t_{\mathbf{k}}|}, \sin \gamma = \frac{(t_1-t_2)\sin \mathbf{k}}{|t_{\mathbf{k}}|}$ . Similarly, in three-dimensional case for the considered lattice geometry (see figure 1)  $|t_{\mathbf{k}}|^2 = t_1^2 + t_2^2 + 2t_1t_2 \cos 2\mathbf{k}_x + 4t_2(\cos \mathbf{k}_y + \cos \mathbf{k}_z) \cos \mathbf{k}_x(t_1 + t_2) + 4t_2^2(\cos \mathbf{k}_y + \cos \mathbf{k}_z)^2$ . To diagonalize the fermionic part of the Hamiltonian we perform the following unitary transformation

$$c_{\mathbf{k}A} = a_{\mathbf{k}A}\cos\phi + a_{\mathbf{k}B}\sin\phi e^{i\gamma},$$
  

$$c_{\mathbf{k}B} = -a_{\mathbf{k}A}\sin\phi e^{-i\gamma} + a_{\mathbf{k}B}\cos\phi,$$
(2.4)

$$\cos 2\phi = \frac{gS_{\rm B}^z - gS_{\rm A}^z + E}{2\sqrt{|t_{\bf k}|^2 + \left(\frac{gS_{\rm B}^z - gS_{\rm A}^z + E}{2}\right)^2}}, \qquad \sin 2\phi = \frac{-|t_{\bf k}|}{\sqrt{|t_{\bf k}|^2 + \left(\frac{gS_{\rm B}^z - gS_{\rm A}^z + E}{2}\right)^2}}.$$
 (2.5)

It should be noted that fermionic spectrum is always split when  $t_1 \neq t_2$ , this is true even in the case when  $\langle S_A^z \rangle = \langle S_B^z \rangle$  (when  $\langle S_A^z \rangle \neq \langle S_B^z \rangle$  there is an additional splitting with the gap  $g|\langle S_A^z \rangle - \langle S_B^z \rangle|$  [10]). In one-dimensional case, this splitting is of the order of  $2|t_1 - t_2|$ . In what follows we will discuss the effect of the splitting on the phase transition picture.

Now we can write

$$H = \sum_{\mathbf{k}\alpha} \tilde{\lambda}_{\mathbf{k}\alpha} a^{+}_{\mathbf{k},\alpha} a_{\mathbf{k},\alpha} - \sum_{i\alpha} \lambda_{\alpha} \sigma_{i\alpha} - \sum_{\alpha} \frac{N}{2} g \langle S^{z}_{\alpha} \rangle \langle n_{\alpha} \rangle + N \Omega \langle S^{x}_{A} \rangle \langle S^{z}_{B} \rangle,$$
  
$$\tilde{\lambda}_{\mathbf{k}\alpha} = g \frac{\langle S^{z}_{A} \rangle + \langle S^{z}_{B} \rangle + E}{2} + (-1)^{\alpha} \sqrt{\left(\frac{g \langle S^{z}_{A} \rangle - g \langle S^{z}_{B} \rangle - E}{2}\right)^{2} + |t_{\mathbf{k}}|^{2}}.$$
 (2.6)

Now we are ready to obtain the system of equations for bosonic and fermionic concentrations

$$\langle n_{\alpha} \rangle = \frac{1}{N} \sum_{\boldsymbol{k}} \left[ \frac{1 + \cos(2\phi)}{2} \left( \exp\left(\frac{\tilde{\lambda}_{\boldsymbol{k}\alpha} - \mu}{T}\right) + 1 \right)^{-1} + \frac{1 - \cos(2\phi)}{2} \left( \exp\left(\frac{\tilde{\lambda}_{\boldsymbol{k}\beta} - \mu}{T}\right) + 1 \right)^{-1} \right];$$

$$\langle S_{\alpha}^{z} \rangle = \frac{h_{\alpha} - gn_{\alpha}}{2\lambda_{\alpha}} \tanh\left(\frac{\beta\lambda_{\alpha}}{2}\right); \qquad \langle S_{\alpha}^{z} \rangle = \frac{2\Omega\langle S_{\beta}^{z} \rangle}{2\lambda_{\alpha}} \tanh\left(\frac{\beta\lambda_{\alpha}}{2}\right).$$

$$(2.7)$$

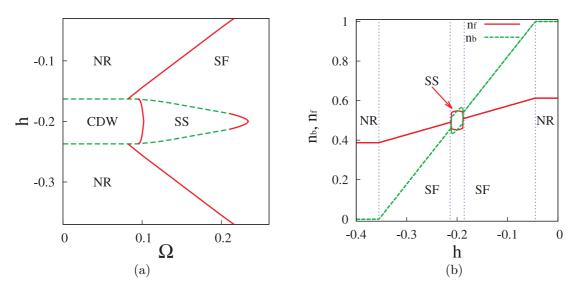
The grand canonical potential can be written as [10]

$$\frac{\Phi}{N/2} = -\frac{T}{N} \sum_{\mathbf{k}} \ln\left[\left(1 + \exp\left(\frac{\mu - \tilde{\lambda}_{\mathbf{k}A}}{T}\right)\right) \left(1 + \exp\left(\frac{\mu - \tilde{\lambda}_{\mathbf{k}B}}{T}\right)\right)\right] -T \ln\left(4\cosh\frac{\beta\lambda_A}{2}\cosh\frac{\beta\lambda_B}{2}\right) - g(\langle n_A \rangle \langle S_A^z \rangle + \langle n_B \rangle \langle S_B^z \rangle) + 2\Omega \langle S_A^x \rangle \langle S_B^x \rangle.$$
(2.8)

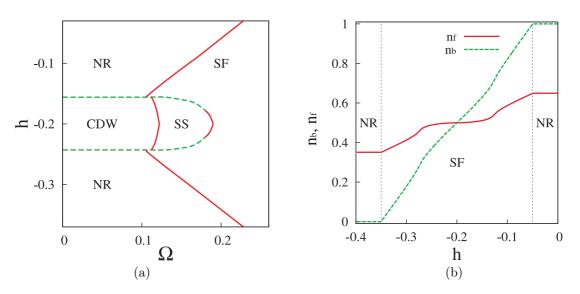
It was shown in [10] that coming from the set of the mean-field equations (2.7) we can obtain the condition of the appearance of nonzero values of  $\delta n = \langle n_A \rangle - \langle n_B \rangle$ ,  $\delta S^z = \langle S_A^z \rangle - \langle S_B^z \rangle$ ,  $\delta S^x = \langle S_A^x \rangle - \langle S_B^x \rangle$  (which play the role of the order parameter for the modulated phase) and this condition coincides with the condition when the static density-density correlator  $\langle S^z S^z \rangle_{q=\pi} (\omega = 0)$ calculated in the random phase approximation diverges.

In what follows we consider a three-dimensional case. Coming from the set of equations (2.7), it can be shown that  $\langle S^x \rangle = 0$  when  $\Omega < 2T$ . Therefore, at finite temperature we can consider the transition from the uniform nonsuperfluid phase (at low temperatures this is Mott insulating (MI) phase) to the charge density wave (CDW) phase for small values of the bosonic hopping parameter  $(\Omega < 2T)$ . We use the equations for averages (2.7) and the expression for the grand canonical potential (2.8) to find thermodynamically stable states.

In figures 2, 3, 4 we show the phase diagrams in the plane  $(h - \Omega)$  and the dependencies of the bosonic and fermionic concentrations on bosonic chemical potential at low temperature for different cases when  $t_1 = t_2$ ,  $t_1 \neq t_2$ , E = 0,  $E \neq 0$ . We consider the regime of the fixed fermionic chemical potential and from figures 2, 3, 4 we can see that the phase transition from the uniform to chess-board phase can be of the second (solid line) or first (dashed line) order. The existence

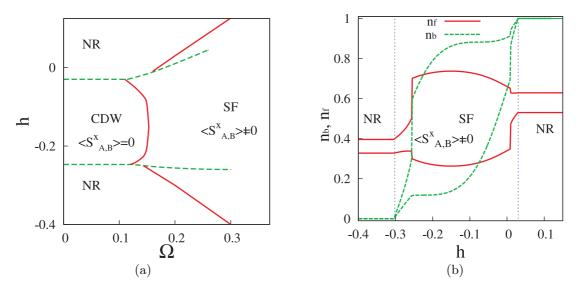


**Figure 2.** (a) Phase diagrams in the  $(h - \Omega)$  plane for  $t_1 = t_2 = 1/4$ , g = -0.4, E = 0,  $\mu = 0$ , T = 0.005. Solid (dashed) lines denote the second (first) order phase transition lines. (b) Dependencies of the bosonic and fermionic concentrations on the chemical potential of bosons at  $\Omega = 0.2$ .



**Figure 3.** (a) Phase diagram in the  $(h - \Omega)$  plane for  $t_1 = 1/4, t_2 = 1/6, g = -0.4, E = 0, \mu = 0, T = 0.005$ . Solid (dashed) lines denote the second (first) order phase transition lines. (b) Dependencies of the bosonic and fermionic concentrations on the chemical potential of bosons at  $\Omega = 0.21$ .

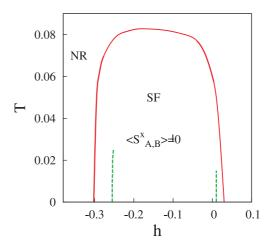
of the phase transition of the first order leads to phase separation (in the regime of the fixed concentrations) into the uniform and CDW phases (this was illustrated in [22]). The presence of anisotropic hopping  $(t_1 \neq t_2)$  leads to the narrowing of the region of the supersolid (SS) phase (this phase is characterized by the simultaneous presence of a density wave and phase order in the condensate). This is due to the appearance of the above mentioned gap in the fermionic spectrum leading to the plato-like behaviour in the dependence of the fermionic concentration on the bosonic chemical potential in the SF phase, see figure 3 (b). In our numerical calculations we considered the case  $t_1 = 1/4$ ,  $t_2 = 1/6$ , but similar conclusion (about the narrowing of the SS region) is also valid for other values of  $t_1$ ,  $t_2$  (for example, we also calculated the phase diagrams for the cases  $t_1 = 1/3$ ,



**Figure 4.** (a) Phase diagram in the  $(h - \Omega)$  plane for  $t_1 = 1/4, t_2 = 1/4, g = -0.4, E = 0.1, \mu = 0, T = 0.005$ . Solid (dashed) lines denote the second (first) order phase transition lines. (b) Dependencies of the bosonic and fermionic concentrations on the chemical potential of bosons at  $\Omega = 0.2$ .

 $t_2 = 1/4$ , and  $t_1 = 1/6$ ,  $t_2 = 1/4$ , but here we do not present these diagrams because they are similar to that shown in figure 3). With an increase of temperature, the first order phase transition transforms into the second one and then disappears at some critical value of the temperature, as it was discussed in our previous work [10] at the construction of T - h diagrams in the case  $t_1 = t_2$ .

The case  $E \neq 0$  is illustrated in figure 4. As we can see, the presence of the modulated potential leads to the modulation of bosonic and fermionic concentrations in sublattices (at any finite value of E we always have such a modulation), we call this phase a normal (NR) nonsuperfluid phase to distinguish it from a true charge-density-wave phase, for which the translational invariance is spontaneously broken due to the presence of boson-fermion interaction. In our approach, we can distinguish between these two phases (NR and CDW) only when the phase transition between them is of the first order with jumps of the fermionic and bosonic concentrations. As we can see, the phase diagram is asymmetric in the case  $E \neq 0$  in comparison with the case E = 0 (see figures 2, 3) because the chemical potential of particles on one of the sublattices is shifted away from the half-filling case. When we increase the value of the double-well potential E, the line of the first



**Figure 5.** Phase diagram in the (T - h) plane for  $t_1 = 1/4, t_2 = 1/4, g = -0.4, E = 0.1, \mu = 0,$  $\Omega = 0.2$ . Solid (dashed) lines denote the second (first) order phase transition lines.

order phase transition between modulated phases at higher values of the bosonic chemical potential  $(h \approx -0.03 \text{ at } \Omega = 0 \text{ in figure 4 (a)})$  gets shorter and the line of the first order phase transition at lower values of the bosonic chemical potential  $(h \approx -0.25 \text{ at } \Omega = 0 \text{ in figure 4 (a)})$  gets longer (here we do not present phase diagrams for other values of *E* because this tendency is also seen in figure 4 (a)).

The presence of the first order phase transition is connected with the effective interaction between bosons via fermions. As the temperature increases, this effective interaction decreases and at some critical value of temperature this first order phase transition disappears (see figure 5). At low temperature the bosonic concentration is almost the same in both sublattices ( $n_{\rm b} = 0$  or  $n_{\rm b} = 1$  depending on the value of the bosonic chemical potential) when we go into NR phase (at zero temperature in the case of the Bose-Hubbard model this phase is sometimes referred to as a hole vacuum or particle vacuum [14] when  $n_{\rm b} = 1$  or  $n_{\rm b} = 0$ , respectively), see figure 4 (b). We do not use the notation "SS phase" in figure 4 because we cannot distinguish between SS and SF phase (for the case of a true SS phase, the translational invariance is spontaneously broken rather than due to the presence of the modulated potential).

#### 3. Conclusions

The Bose-Fermi-Hubbard model on a lattice with two nonequivalent sublattices has been investigated in this work, and this type of optical lattices can be realized experimentally (see, for example, [11]). We considered the hard-core boson limit and investigated the thermodynamics of the model for the case of weak boson-fermion interaction. The phase diagrams in the plane of the chemical potential of bosons-bosonic hopping parameter were built and it was shown that the transition from the uniform to modulated phase can be of the first or the second order (in the regime of the fixed concentrations this leads to phase separation). The gap in the fermionic spectrum appears due to the presence of anisotropic hopping and this causes the narrowing of the parameter region of supersolid phase existence. The presence of the effective interaction between bosons via fermions leads to the first order phase transition between modulated phases at the presence of the double-well potential E. It should be noted that we considered thermodynamics in the mean field approximation and our future investigations will be devoted to the corrections beyond the mean field approximation.

## References

- Fisher M.P.A., Weichman P.B., Grinstein G., Fisher D.S., Phys. Rev. B, 1989, 40, 546; doi:10.1103/PhysRevB.40.546.
- Sheshadri K., Krishnamurthy H.R., Pandit R., Ramakrishnan T.V., Europhys. Lett., 1993, 22, 257; doi:10.1209/0295-5075/22/4/004.
- Greiner M., Mandel O., Esslinger T., Hansch T.W., Bloch I., Nature, 2002, 415, 39; doi:10.1038/415039a.
- 4. Albus A., Illuminati F., Eisert J., Phys. Rev. A, 2003, 68, 023606; doi:10.1103/PhysRevA.68.023606.
- 5. Buchler H.P., Blatter G., Phys. Rev. Lett., 2003, **91**, 130404; doi:10.1103/PhysRevLett.91.130404.
- Lewenstein M., Santos L., Baranov M.A., Fehrmann H., Phys. Rev. Lett., 2004, 92, 050401; doi:10.1103/PhysRevLett.92.050401.
- 7. Iskin M., Freericks J. K., Phys. Rev. A, 2009, 80, 053623; doi:10.1103/PhysRevA.80.053623.
- Titvinidze I., Snoek M., Hofstetter W., Phys. Rev. Lett., 2008, 100, 100401; doi:10.1103/PhysRevLett.100.100401.
- 9. Mering A., Fleischhauer M., Phys. Rev. A, 2010, 81, 011603(R); doi:10.1103/PhysRevA.81.011603.
- 10. Mysakovych T.S., J. Phys.: Condens. Matter, 2010, 22, 355601; doi:10.1088/0953-8984/22/35/355601.
- Sebby-Strabley J., Anderlini M., Jessen P.S., Porto J.V., Phys. Rev. A, 2006, 73, 033605; doi:10.1103/PhysRevA.73.033605.
- Aizenman M., Lieb E.H., Seiringer R., Solovej J.P., Yngvason J., Phys. Rav. A, 2004, 70, 023612; doi:10.1103/PhysRevA.70.023612.
- 13. Buonsante P., Vezzani A. Phys. Rev. A, 2004, 70, 033608; doi:10.1103/PhysRevA.70.033608.
- 14. Hen I., Iskin M., Rigol M., Phys. Rev. B, 2010, **81**, 064503; doi:10.1103/PhysRevB.81.064503.
- Rousseau V.G., Arovas D.P., Rigol M., Hebert F., Batrouni G.G., Scalettar R.T., Phys. Rev. B, 2006, 73, 174516; doi:10.1103/PhysRevB.73.174516.
- 16. Qian Y., Gong M., Zhang C., Phys. Rev. A, 2011, 84, 013608; doi:10.1103/PhysRevA.84.013608.
- Rigol M., Muramatsu A., Olshanii M., Phys. Rev. A, 2006, 74, 053616; doi:10.1103/PhysRevA.74.053616.
- Schmitt F., Hild M., Roth R., J. Phys. B: At. Mol. Opt. Phys., 2007, 40 371; doi:10.1088/0953-4075/40/2/010.
- Wagemaker M., van de Krol R., Kentgens A.P.M., van Well A.A., Mulder F.M., J. Am. Chem. Soc., 2001, 123, 11454; doi:10.1021/ja0161148.
- Wagemaker M., Kearley G.J., van Well A.A., Mutka H., Mulder F.M., J. Am. Chem. Soc., 2003, 125, 840; doi:10.1021/ja028165q.
- 21. Stasyuk I.V., Mysakovych T.S., Condens. Matter Phys., 2002, 5, 473.
- 22. Mysakovych T.S., Physica B, 2011, 406, 1858; doi:10.1016/j.physb.2011.02.042.

# Модель Бозе-Фермі-Габбарда на ґратці із двома нееквівалентними підґратками

#### Т.С. Мисакович

Інститут фізики конденсованих систем НАН України, вул. І. Свєнціцького, 1, 79011 Львів, Україна

У цій роботі досліджено фазові переходи у системах, що описуються моделлю Бозе-Фермі-Габбарда на ґратці з двома нееквівалентними підґратками. Розглянуто випадок жорстких бозонів та використано псевдоспіновий формалізм. Побудовано фазові діаграми у площині хімічний потенціал бозонів-бозонний параметр перескоку. Показано, що у випадку анізотропного перескоку область існування так званої "суперсолід" фази звужується.

Ключові слова: модель Бозе-Фермі-Габбарда, оптичні ґратки, фазові переходи